## Structure and performance of FujiClean system

2023.12.19 Yosuke Tabata



#### Septic tanks or FujiClean systems

Septic tanks only have sedimentation chamber to remove some parts of organic matter.

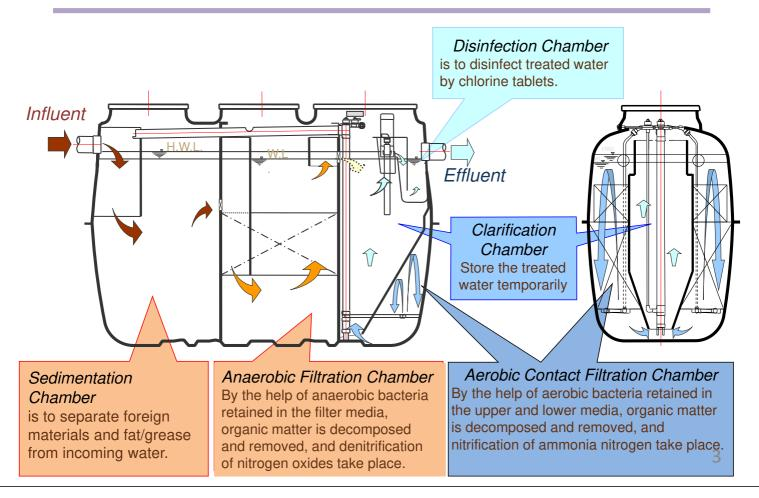
Effluent BOD:60-150 mg/L

FujiClean systems have anaerobic and aerobic biological treatment processes.

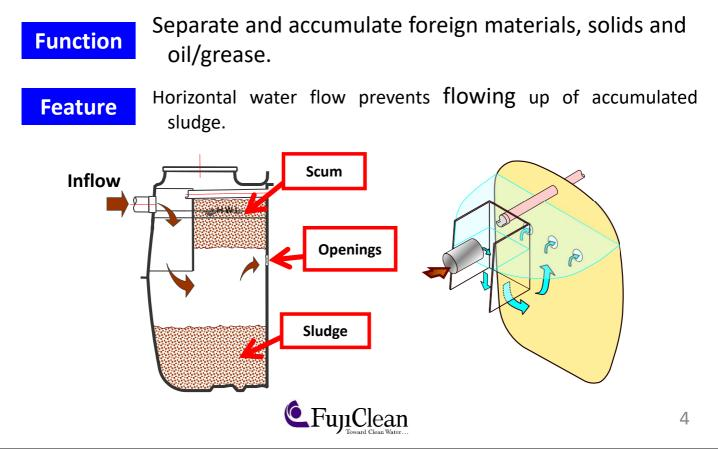
Effluent BOD:10-20 mg/L Funclean

1

#### **Structure & Function**



#### **Sedimentation Chamber**

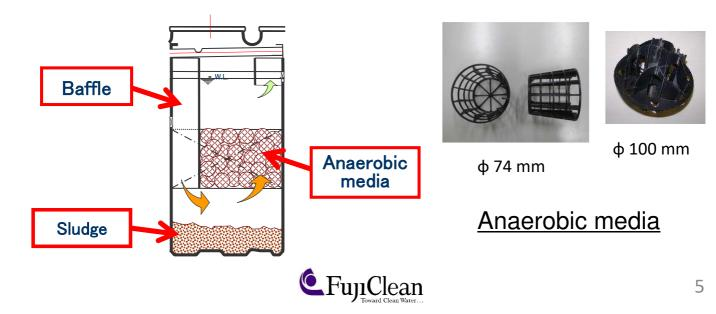


#### **Anaerobic Filtration Chamber**

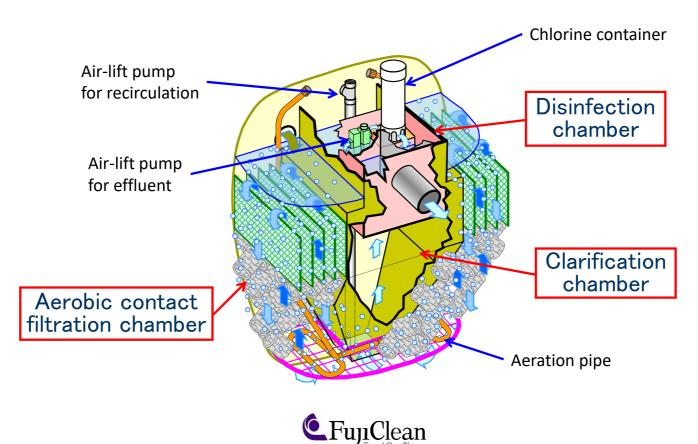
**Function** 

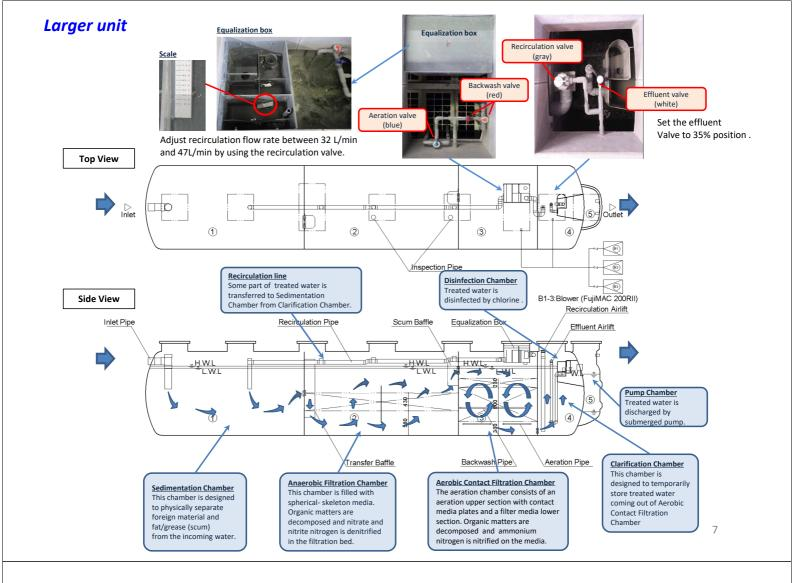
Feature

Separation and accumulation of solids, decompose of organic matter and denitrification take place.
Anaerobic media is used to enhance and stabilize anaerobic treatment performance.



#### Secondary Treatment Process





# How to secure treatment performance at fields

#### Which system do you want to buy?



		Japan	Australia	The U.S.	EU (Germany)
Testing Conditions	Number of sites	6(indoor)	(outdoor)	10(outdoor)	50(outdoor)
	Wastewater	Actual + Artificial	Actual	Actual	Actual
	Temp. control	20°C、13°C	No	No	No
	Start-up duration	Max. 8 weeks	Max. 8 weeks	Max. 3 weeks	Decide by
	Testing duration	Min. 8 weeks	34 weeks	26 weeks	38 weeks
	Peak inflow	Every day	Yes (as stress testing)	No	Every week @ Normal Testing
	Stress testing	Yes	Yes	Yes	Yes



#### Influent and effluent criteria for the testing

	Japan	Australia	The U.S.	EU (Germany)	
iantity iy)	1,000 for 5 PE ~ (Person Equivalent)	1,200 for 8 PE ~	Decide by manufacturer	Decide by manufacturer	
BOD	180~220	150 <b>~</b> 750	100~300	Ave. 350	
SS	145 <b>~</b> 175	150 <b>~</b> 750	100~350	Ave. 420	
T-N	40~50	20 <b>~</b> 150	35 <b>~</b> 70	Ave. 70	
BOD	20、15、10、5	20、10	<c-bod> Monthly Ave:25 Weekly Ave:40</c-bod>	-	
SS	20、15、10、5	30、10	Monthly Ave : 30 Weekly Ave : 45	The effluent quality resulted in the testing is certified.	
T-N	20、15、10、5	15 (Nutrient Removal Type)	Removal rate ≧ 50%		
	BOD SS T-N BOD SS	Iantity       for 5 PE ~ $(Person Equivalent)$ BOD       180~220         SS       145~175         T-N       40~50         BOD       20, 15, 10, 5         SS       20, 15, 10, 5	Iantity       for 5 PE ~ (Person Equivalent)       1,200 for 8 PE ~         BOD       180~220       150~750         SS       145~175       150~750         T-N       40~50       20~150         BOD       20,15,10,5       20,10         SS       20,15,10,5       30,10         T-N       20,15,10,5       15	Image: performant spaceImage: performant spaceImage: performant spaceDecide by manufacturerBOD180~220150~750100~300SS145~175150~750100~350T-N40~5020~15035~70BOD20、15、10、520、10 $\langle C-BOD \rangle$ Monthly Ave: 25 Weekly Ave: 40SS20、15、10、530、10Monthly Ave: 30 Weekly Ave: 45T-N20、15、10、5 $15$ Nutrient Removal Type)Removal rate $\geq 50\%$	

### Thank you!