

Our future insights will save our earth.

株式会社アースクリエイティブ

- 1. Introduction
- 2. Wastewater treatment System in Indonesia
- 3. Future Work



# 1. Introduction

Earth Creative Co., Ltd is a waste and wastewater service company with the purpose of collecting, transporting and maintaining waste, especially sludge from wastewater treatment facility. Currently, our business involved in recycling business and play a role in contributing to a waste recycling society

Established : 1968

Profits : 530 Million JPY (2017)

Total Employee : More than 40 Average Age : 39 Years Old

Business Description : Waste Collection, Transportation & disposal, Wastewater

treatment plant Operational & Maintenance, Drainage Cleaning & Maintenance, Drinking Water



### Ube City, Yamaguchi Prefecture

Yamaguchi Prefecture is located at the westernmost tip of Honshu island, 800 km km from Tokyo. Population is approximately 1.2 million people




# 2. Watewater treatment system in Indonesia




Case 1 : Hotel





# 浄化槽内清掃















Case 2 : STP Before Maintenance Contract



Flooded Wastewater treatment Plant





Case 3 Hotel Survey and Investigation

#### Case 5 Hotel








#### Case 6 Hotel









#### Case 7 Food Processing Factory

2016 2018





#### Case 8 Hotel







#### Case 9 Restaurant (60 Seat)







#### Case 10 Laundry Wastewater









# 3. Future Project Initiative

# Operational & Maintenance of Wastewater Treatment Plant & Sewage Treatment Plant

#### **Work Detail**

Inspection & Maintenance

Water quality status by hand device, pipe drainages, Operational unit cleaning, Mechanical and electrical unit operational check, sludge and scum degeneration

Adjustment

Water volume adjustment, air blower adjustment, etc.

 Mechanical, Electrical and Biological System Repair, Restart and Reconditioning

Such as air blower, pumps, screens, crushers, manhole cover, control panel, etc.

## Tools used during inspection



No	名称
1	pH Meter
2	DO Meter
3	Chlorine Ion Meter
4	Residual Chlorine Meter
5	Nitrit, Nitrat & Ammonia Meter
6	SV Meter
7	Fluorometer
8	Disinfectant
9	Cleaning Tools

Maintenance Started



Visual observation of odor, noise, water quality, etc.



Water quality inspection of each tank


Air blower adjustment, sludge return adjustment,, etc



Mechanical Maintenance (Blower, Pump, control panel, etc)



#### WWTP/STP Inspection Process





Maintenance Started

Visual observation of odor, noise, water quality, etc.

Water quality inspection of each tank

Air blower adjustment, sludge return adjustment,, etc



Mechanical Maintenance (Blower, Pump, control panel, etc)



#### WWTP/STP Inspection Process





Maintenance Started



Visual observation of odor, noise, water quality, etc.

Water quality inspection of each tank

Air blower adjustment, sludge return adjustment,, etc



Mechanical Maintenance (Blower, Pump, control panel, etc)



#### WWTP/STP Inspection Process





Maintenance Started



Visual observation of odor, noise, water quality, etc.



Water quality inspection of each tank

Air blower adjustment, sludge return adjustment,, etc



Mechanical Maintenance (Blower, Pump, control panel, etc)




#### Large Scale WWTP/STP 合併処理施設点検報告書 髭 アースクリエイティブ **※※※※ 東秋波県営住宅** 日日さら 京航波県営住宅 1888 宇都市東岐波区新土手 標準活性汚泥 三次処理付 H 40 0 10 10 10 10 1.47,10月写真 2017/09/21 通常点接 2017/09/20 通常点接 2017/09/19 通常点接 4367 6 2017/07/26 No.1ばっ気ブロワ取替工事 2017/06/27 ポンプ取替工事 499.9 2015/11/30 台供処理浄化措施確工事

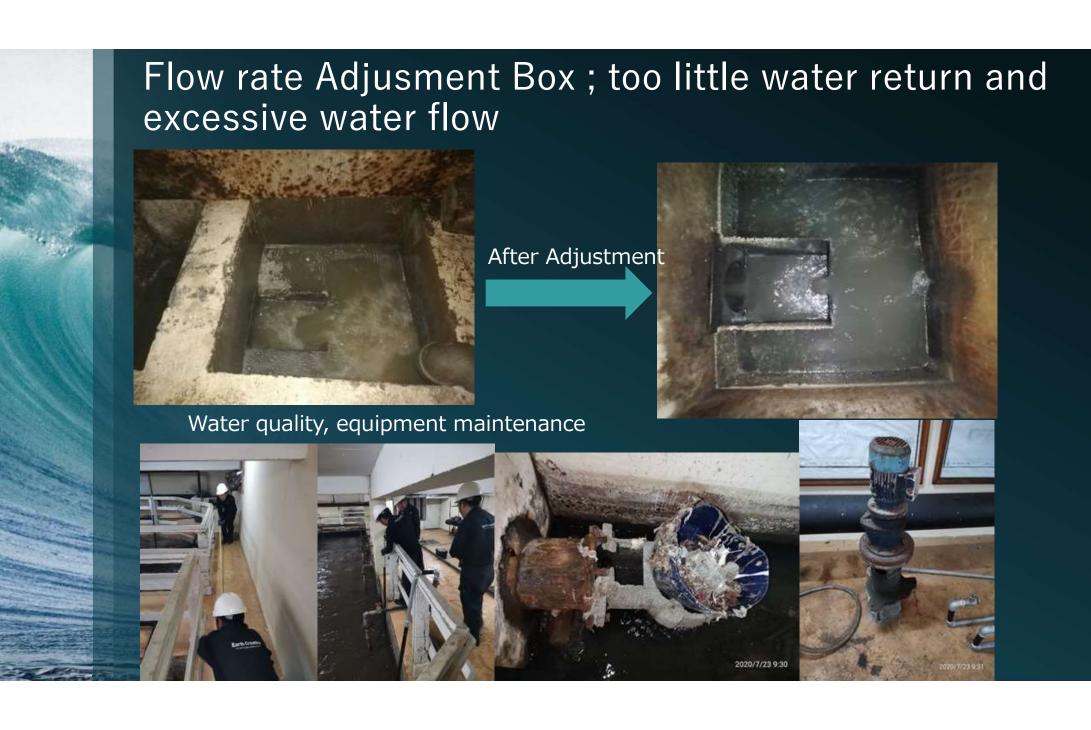
#### Home Scale Wastewater Treatment System

		9/18	8		*		H.	8.									T CHI	759-0204 7-	宇宙市人	J	1	WI I
	in the	No				No			No			No					me		FAX 0	1	語	配!
۰		_					898					200	RR.			088	0.8					
	000	01-00	-00 000100							12.4												
×		**								270				HEET.			400	****				
		<b>小川 英雄</b>								任宅				Ш		E553E4		0836410005				
小川 英記							WEIGHER				16.					98P 54						
1211 SEB							X-S-					BIX.					-					
宁东市西宁部北丁日7-37											44											
	Minute .								W(#)				AM			100						
	*21	1.30	φ.		T Maga	nerel .								序里:	19.5	L		10	٨		2.30	-81
							11002			0.0		Tree i				0.8		(184				
							1142			-						.1117		1144				
ä	53	点书	m	所	卢	模	東日	x	模	198	4	K	설	直根	鱼所	0	1. 核	用日	点板	1	保	4
	2	マン	Φ-	w					28				E		10 元月			き出し	28			
		n.	Å	W	(581	NOSIE	Till-		78			130,000	2	散水	5 8	CURP	1000311	お出し、選手	1			
	K	rs.	R	Ħ	10,000	NO 518	が出し		W.			9	i i	7 A	8 M 6	846	ORY	mu-str	SR.			
		n .	IR.	Ħ	680	0000			18				Ę	it i	n 2	SE	- 20	DESTRUCT	28	Т		
3	5	(3)/1	-1-	t T				Г	38					n	9 1	Pill	1000		28	7		
		R R	E X	LZ	PIEG	TOTAL P		t	я			9		7 R	E M 2					7		
		8 %			man	OCRUP.		t	я			2	2	588	NET THE	158	Sime		98	1		
	4	2.0			0.40	obran .	17 - 167		28			3		W 16 1	5 2 2				· 海 · /51			M IP a
	T .	t	in .		2,694	NDR18	viti L	Н	28				21		5 11 11	-	282	NUMBER	SM			mc/2.3
			DI 10		17803			-	28				4		20 10	-						
		r o			Pigno			-	2			-			# W C							
3		IS No. CO	121		PIRO			-	9			10			X = T	-	= =	-	7	4	NIII ES	N-PI
1	里克	86	W 19	触)				Н	-			- 3			e 6 3				per		pesi F	
														•		9410	-			N Had	DOMEST P	
	Ì.	事項	18	de fi	SV																	
	- 68																					
	3																					
	-			3	00 1				V	8		Y				-	90		10			
	清报		20		38/28	(4:0	の情報				2.3	9		0								
	應用				12/08	C#34	い 清掃 に の 情報 に				2.3	4 88	5-1	業								
			- 51	1247	12704		N/ ORDER				Sec.	_									(34	WWG)
																				$z_{ij}$		

# Example 1. Inspection of WWTP/STP in Hotel A







# WWTP changes in water quality before and after maintenance


No Maintenance


Inlet Water



After Maintenance







Effluent Water




BOD 40mg/€











#### Liquid Film Aeration System(液膜曝気システム)

#### Test Result of Liquid Film Aerator System on sie

- At the Hotel X, we installed 3-series and 5-series liquid film units in an aeration tank and conducted a demonstration experiment. We collected basic information for the long-term demonstration test next year.
- Only the liquid film unit part was brought in from Japan, and the blowers and pipes were procured locally, and two sets of 3 units and 2 sets of 5 units were put into the aeration tank. (I changed the set in the middle to see the effect of unit size.)
- The table below shows the results of blowing air by directly connecting existing 200W and 240W blowers to each device. (See the next page for the detailed layout and flow of treated water.)

#### Change in DO value due to the introduction of a liquid membrane device

February 8, 2020 Installed 2 units of triple liquid membrane	February 12, 2020 Replaced with 2 units of 5 consecutive liquid membranes	March 2, 2020 Switched to AS-25 (no liquid film unit: control experiment)				
Before introduction: DO from 1.7mg/L (4 days later) 2/12 DO increased to 3.1mg/L	From 2/12 DO 3.1mg/L (7 days later)2/19 DO increased to 4.4mg/L	From 3/2 DO 5.2mg/L (2 days later) 3/4 DO decreased to 3.9mg/L				



The effect of the liquid film aeration system was confirmed.











Set of 5-unit and 3-unit

Changing to a 5-consecutive liquid membrane device

AS-25

#### **IoT Sensor**

WWTP Remote Monitoring System

Equalization Tank : pH and Temperature Sensor

Aeration Tank : pH, DO and Temperature Sensor

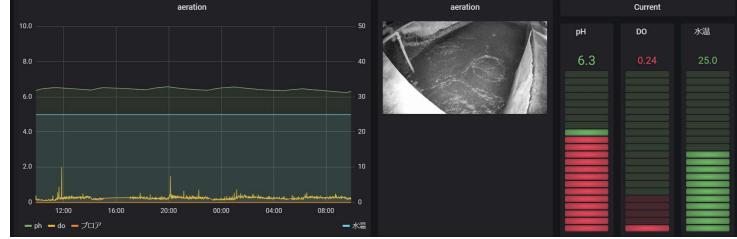
Effluent Tank: pH and Temperature Sensor

Early Model



Improved / Upgraded Device Version







Our future insights will save our earth.

株式会社アースクリエイティブ